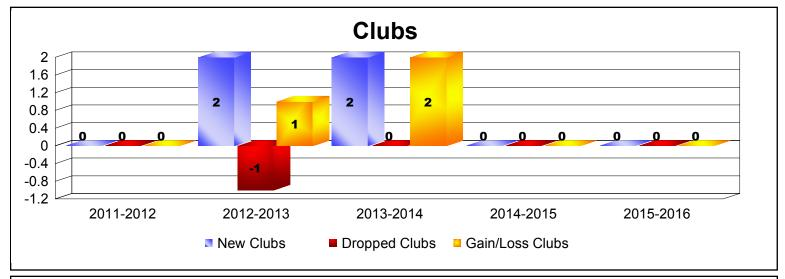
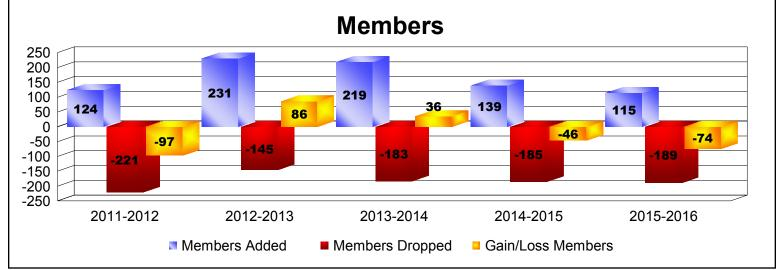
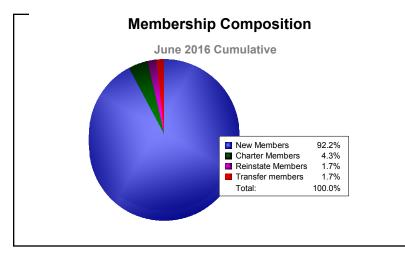
District 12 S

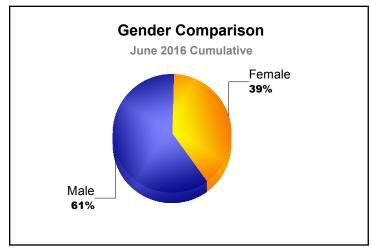
As of June 2016 Cumulative

Year	New Clubs	Dropped Clubs	Gain/ Loss Clubs	New Members	Charter Members	Reinstate Members	Transfer Members	Total Member Added	Total Members Dropped	Gain/ Loss Members
2011-2012	0	0	0	96	0	19	9	124	-221	-97
2012-2013	2	-1	1	158	62	3	8	231	-145	86
2013-2014	2	0	2	129	81	0	9	219	-183	36
2014-2015	0	0	0	122	0	6	11	139	-185	-46
2015-2016	0	0	0	106	5	2	2	115	-189	-74
Average	1	0	1	122	30	6	8	166	-185	-19









MBR0065 Page 1 of 1 9/15/2016 10:41:16AM